



Sink Leonardo Copper 20" x 20" – U/M

Kitchen Sinks

Code: 1013 668

PVD Copper AISI 304 Stainless steel Satin finish Undermount x cross bending for easy water draining



DETAILS

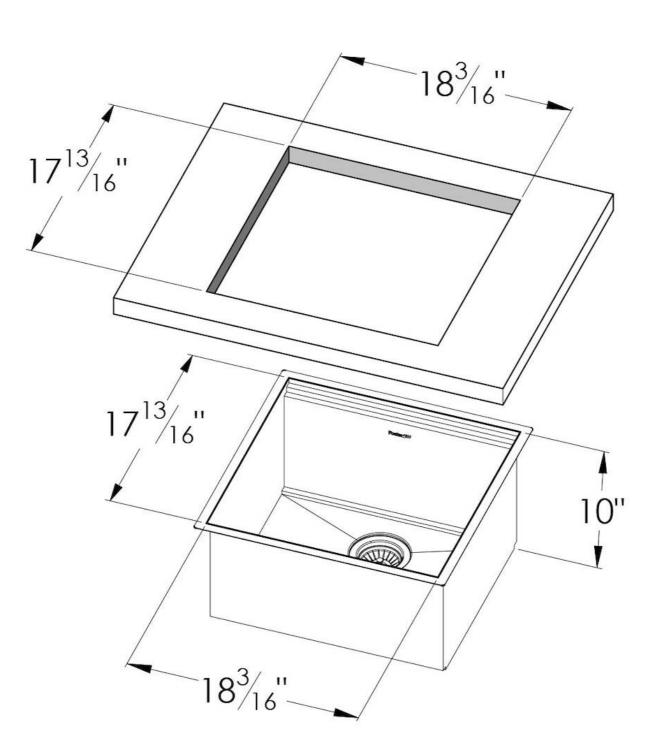
Series	Leonardo
Material	AISI 304 stainless steel
Texture	Satinato
Finish	PVD
Coloring	Copper
Thickness	16 Gauge (1.5 mm)
Inset type	Undermount
Overall dimensions	19 ^{11/16} " x 19 ^{5/16} "

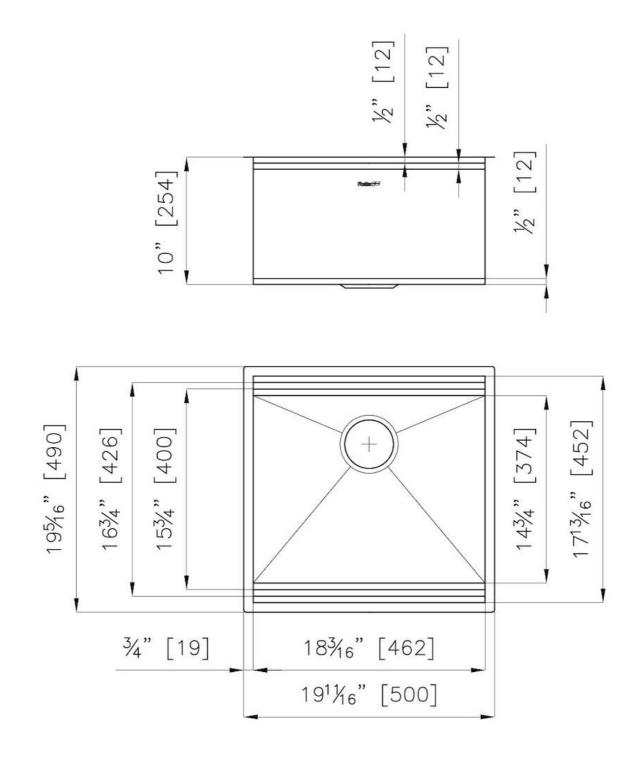
Bowls dimensions	1 bowl 18 ^{3/16"} x 15 ^{3/4"}
Bowls depth	10"
Cut out	18 ^{3/16} " x 17 ^{13/16} "
Waste fitting type	$3^{1/2^{n}}$ - with stainless steel basket
Bowls bottom	X cross bending for easy water draining
Underside	Protected with heavy duty undercoating
Fixing system	Undermount fixing kit (brass insert and clips)
FEATURES	
COPPER	The Copper finish is obtained by treating steel with a physical process called PVD (Phisical Vacuum Deposition) which deposits particles of noble metals on the surface. The result is a unique and refined aesthetic effect, and an improvement of the mechanical properties of the steel which is more resistant to impact and scratches.
Diamond-shape bottom	The draining of water is an important feature in a sink, and it's always taken good care of in Foster products. In the bent-welded sinks, which would have a flat bottom, the proper draining is guaranteed by the elegant beveling, which helps the water flow.
High thickness	1.5 mm thick steel. A significant thickness, which guarantees the maximum sturdiness and durability.
Basket 3,5" waste fitting	The drain is equipped with a large 3.5" drain, with the practical basket cap that prevents the discharge of solid parts.

Triple recess - sliding accessories

The Foster Milano sink has an ingenious design that makes it simple to use a large set of optional accessories. On the topmost supporting step, the innovative Black grids slide, creating a large and practical surface to rinse food and crockery. The second step is meant to support and allow the sliding of a complete combination of accessories, which make some operations practical and safe: rinse, drain, slice, grate... everything can be done inside the sink. The third supporting step is on the bottom of the bowl. On this step one can rest the Black grids, making it possible to rinse foodstuffs without their coming in contact with the bottom of the sink, which may be dirty.

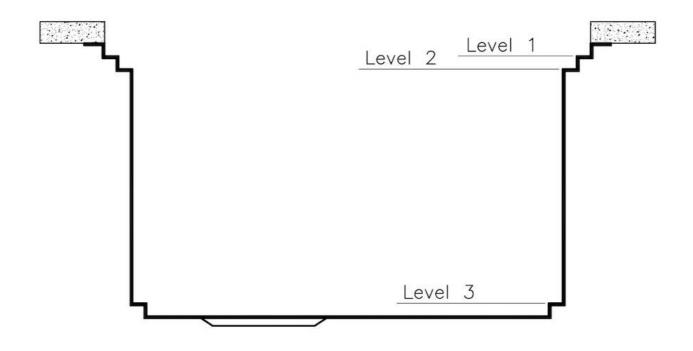
TECHNICAL DATA





Leonardo Optional accessories

The "rails" system makes it possible to use a combination of numerous accessories. Grids, chopping boards, utensils' ranging system, bowls and containers of different dimensions can be alternated in the workspace with a simple gesture, and can easily be stacked, in order to be on hand at all times.

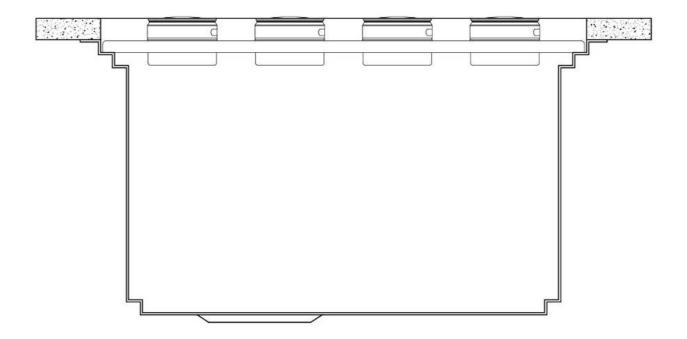




Leonardo Level 1

Compatible accessories:

8100	600
8100	601
8100	620
8100	621
8100	622
8642	000

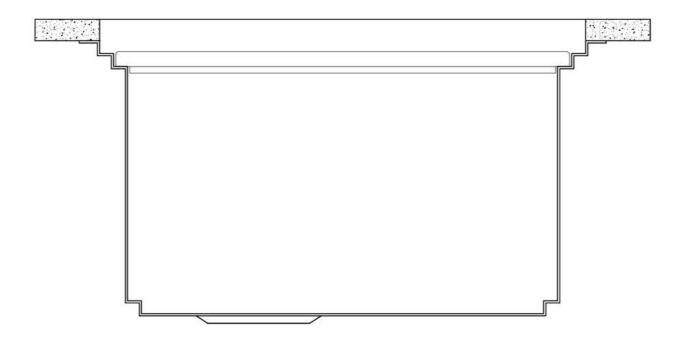




Leonardo Level 2

Compatible accessories:

8153	100
8631	300
8644	101

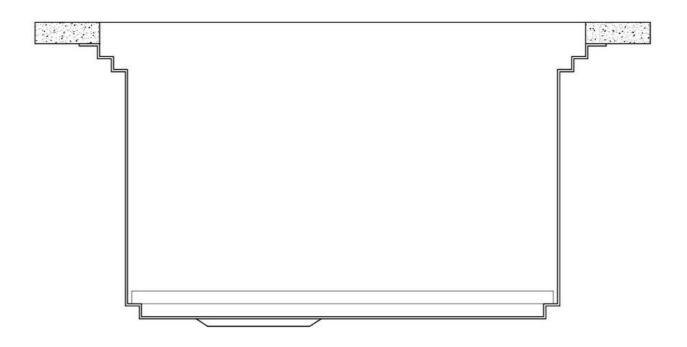


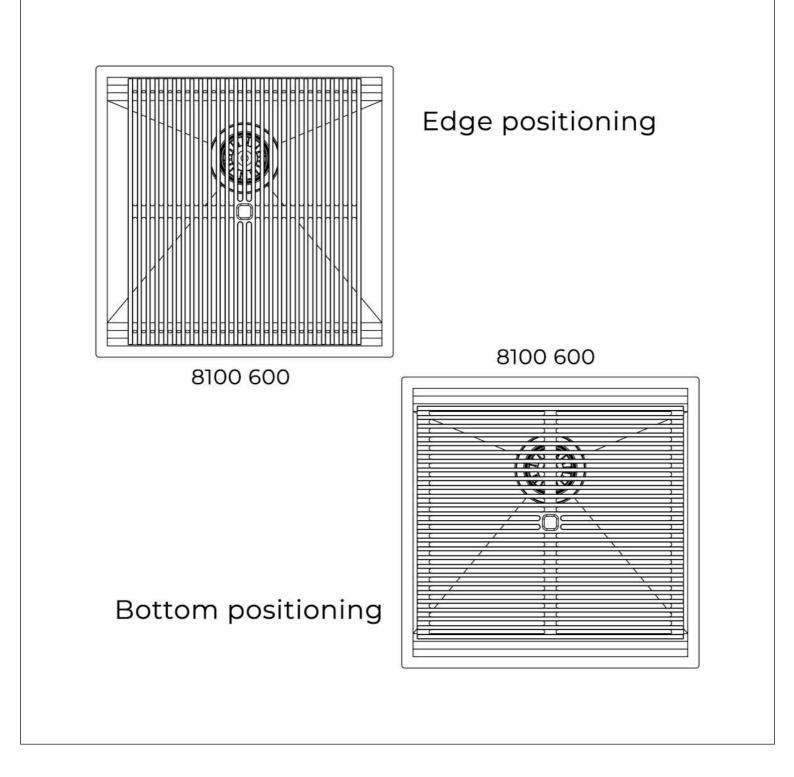


Leonardo Level 3

Compatible accessories:

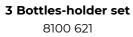
8100 600





OPTIONAL ACCESSORIES







3 Bowls set 8100 622



4 Spices-holder set 8100 620



Black Gric 8100 600



Chopping Board 8631 300



Grating kit complete with ring support and food collection tray 8159 101 * only in combination with the accessory

8644 101



Stainless Steel dishes holder 8100 303 * only in combination with the accessory 8644 101



Stainless steel perforated pan PVD Copper 8151 008



Twin Chopping Board 8644 101



Waste disposer throat PVD Copper 8669 048



White bowl 8153 100



Chopping Board 8642 000





Iroko-wood round chopping board 8642 005


RECOMMENDED PAIRINGS



Faucet Capri Copper 8467 805



Milano Cooktop Copper 4 burners inLine 7640 908



Milano Induction Cooktop 4 Plate 7371 945